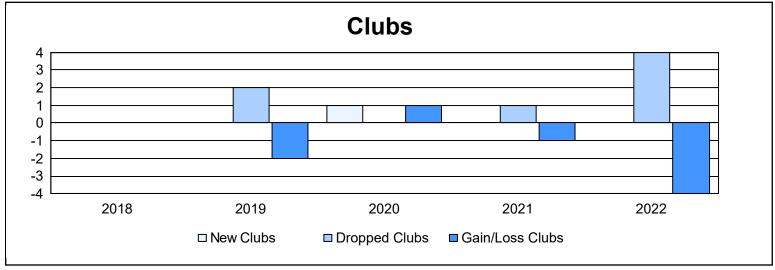
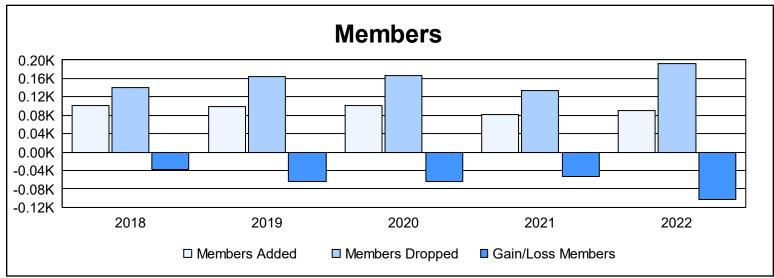
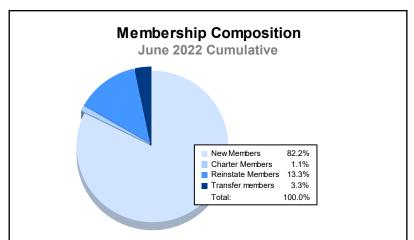
District 29 L

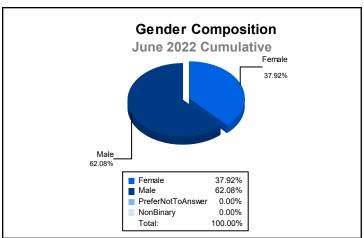
As of June 2022 Cumulative

| Year | New Clubs | Dropped Clubs | Gain/ Loss Clubs | New Members | Charter Members | Reinstate Members | Transfer Members | Total Member Added | Total Members Dropped | Gain/ Loss Members |
|-----------|--------------|------------------|------------------------|----------------|--------------------|----------------------|---------------------|--------------------------|-----------------------------|--------------------------|
| 2017-2018 | 0 | 0 | 0 | 93 | 0 | 6 | 3 | 102 | 140 | -38 |
| 2018-2019 | 0 | 2 | -2 | 86 | 0 | 1 | 11 | 98 | 163 | -65 |
| 2019-2020 | 1 | 0 | 1 | 53 | 45 | 2 | 1 | 101 | 166 | -65 |
| 2020-2021 | 0 | 1 | -1 | 67 | 2 | 7 | 6 | 82 | 134 | -52 |
| 2021-2022 | 0 | 4 | -4 | 74 | 1 | 12 | 3 | 90 | 193 | -103 |
| Average | 0 | 1 | -1 | 75 | 10 | 6 | 5 | 95 | 159 | -65 |









MBR0065 Page 2 of 2 6/8/2023 7:58:50AM